

# MARKETING MATERIAL

# U ACCESS - GLOBAL CREDIT 2024

Class IC USD (capitalisation share)

# Factsheet | February 2024 For gualified investors only

# FUND CHARACTERISTICS

Legal form	Luxembourg SICAV (UCITS, Part I of the Luxembourg law of 17/12/2010)
Fund domicile	LUXEMBOURG
SFDR Classification	Art. 6
Currency	USD
NAV	111.66
Duration	0.46
Yield to maturity *	6.70 %
Life to maturity	0.789
Fund's AUM	USD 66.46 mio
Track record since	04 May 2020
Minimum investment	-
Subscription	Weekly
Redemption	Weekly
Price publication	www.ubp.com
Management fee	0.40 %
Average credit rating	BBB
Number of holdings	44
ISIN	LU1997932410
Telekurs	47864684
Bloomberg ticker	UA24ICU LX

The benchmark is for information purposes only. The investment objective does not aim at replicating the benchmark.

(\*)Yield to maturity in the base currency

### SPECIFIC RISKS

Counterparty risk, credit risk, emerging markets risk, liquidity risk

Further information on the fund's potential risks can be found in the prospectus or in the Key Investor Information Documents or Key Information Documents available on www.ubp.com. Any capital invested may be at risk and investors may not get back some or all of their original capital.

# ABOUT THE FUND

The Fund seeks to grow your capital and generate income primarily by investing in any kind of bonds, money market instruments, fixed income and currency derivatives.

The Fund has a maturity date of 23 Decembre 2024 unless the terms are changed before the maturity date.

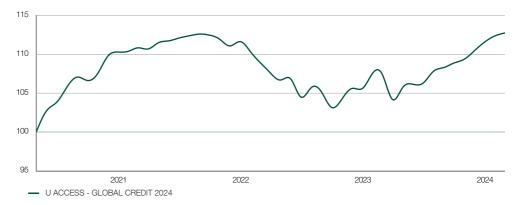
Due to the maturity date, the portfolio turnover will be relatively low.

The Fund is allowed to invest without limits in currencies other than its base currency (US Dollars). The foreign exchange risk against US Dollars will be largely hedged. The Fund is not managed in reference to a benchmark. The Fund may invest up to:

- 45% of its nets assets in emerging markets;

- 20% of its nets assets in Contingent Convertible capital bonds (CoCos).

# PERFORMANCE EVOLUTION USD (NET OF FEES)



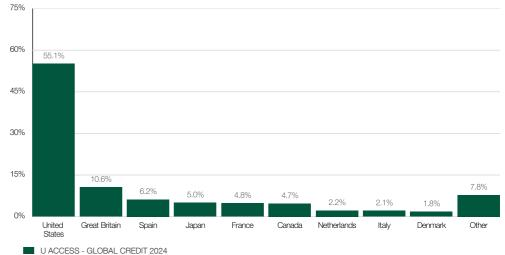
Performance over 10 years or since inception. Source of data: UBP, Exchange rate fluctuations can have a positive or a negative impact on performance. Past performance is not a reliable indicator of future results. The value of investments can fall as well as rise.

# PERFORMANCE HISTORY USD (NET OF FEES)

	February 2024	YTD	2023	2022	2021	2020	
U ACCESS - GLOBAL CREDIT 2024	0.33 %	1.05 %	5.65 %	-5.40 %	1.22 %	9.23 %	
	3 months	6 months	1 year	3 years	5 years	10 Years	Since inception
U ACCESS - GLOBAL CREDIT 2024	2.09 %	4.11 %	4.94 %	1.72 %			11.66 %
		1			,	D	

Since launch. Source of data: UBP. Exchange rate fluctuations can have a positive or a negative impact on performance. Past performance is not a reliable indicator of future results. The value of investments can fall as well as rise. Past performance figures are stated in the currency of the share class and calculated with dividends reinvested; they are free of ongoing charges. The calculation does not take into account sales commissions and other fees, taxes and applicable costs to be paid by the investor. For example, with an investment of EUR 100, the actual investment would amount to EUR 99 in the case of an entrance fee of 1%. At investor level, additional costs may also be incurred (e. g. front-end load or custody fee charged by the investor).

# COUNTRY BREAKDOWN

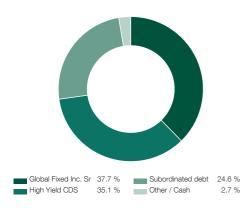


Source of data: UBP

Please see important information at the end of this document. / Source of the data: UBP UBP PRODUCT INFORMATION | UBPFUNDS@UBP.CH | 96-98 RUE DU RHÔNE | CH-1211 GENEVA 1 | WWW.UBP.COM

# **UACCESS - GLOBAL CREDIT 2024**

#### ASSET ALLOCATION



Asset Coupon Maturity Fund weight UNITED STATES 2.25 14-24 15/11S 2.3% 27.2% 15.11.2024 VIATRIS INC 2.25 16-24 22/11A 22.11.2024 2.3% 2.4% BANCO BILBAO VIZCAYA FL.R 19-XX 6.0% 31.12.2079 2.3% BARCLAYS FL.R 19-99 27/03Q 8.0% 31.12.2079 2.3% LLOYDS BANK GROUP FL.R 14-XX 27/06Q 7.5% 31.12.2079 2.3% ING GROEP NV FL.R 19-XX 16/04S 6.8% 31.12.2079 2.2% SANTANDER UK GRP FL.R 17-XX 6.8% 31.12.2079 2.1% HSBC HOLDINGS PLC 0.875 16-24 06/09A 0.9% 06.09.2024 2.1% MIZUHO FIN GROUP LTD FL.R 19-25 2.6% 13.09.2025 2.1% MITSUBISHI UFJ FIN 2.801 19-24 18/07S 2.8% 18.07.2024 2.1% Source of data: UBP

PORTFOLIO COMPOSITION MONTHLY EVOLUTION

	February	January	December	November	October
Weight of the top ten holdings	46.94 %	45.81 %	44.49 %	44.53 %	44.93 %
Number of holdings	44	47	48	48	49
				Sol	rce of data: UBP

#### REGISTRATION AND DOCUMENTATION

#### Countries where Distribution is Authorised

MAIN HOLDINGS

Depending on the country, certain share classes may or may not be registered for public distribution. The registered share classes are recorded in a Key Investor Information Document (KIID). Investors are invited to inform themselves about the registered share classes or to request copies of the relevant KIIDs from the fund's headquarters, the general distributor (Union Bancaire Privée, UBP SA, Geneva), or from the local representative for their country.

Registered Office	UBP Asset Management (Europe) S.A., 287-289, route d'Arlon, L-1150 Luxembourg
Representatives	
Austria	Erste Bank der Österreichischen Sparkassen AG, 21 Graben, A-1010 Wien
Belgium	Caceis Belgium Fund Administration Service & Technology Network Belgium, Avenue du Port 86 C, b320, B-1000 Bruxelles
France	Caceis Bank, 1-3, Place Valhubert, F-75206 Paris Cedex 13
Italy	State Street Bank S.p.A., con sede legale in Via Ferrante Aporti, 10, 20125 Milano Allfunds Bank S.A., via Santa Margherita 7, 20121 Milano BNP Paribas Securities Services, Succursale di Milano, con sede in Milano, Piazza Lina Bo Bardi 3, 20124 Milano
Portugal	BEST - Banco Electronico de Serviço Total S.A., Praça Marquês de Pompal, no. 3 - 3° 1250 - 161 Lisboa
Singapore	Union Bancaire Privée, UBP SA, Singapore branch, Level 38, One Raffles Quay, North Tower, Singapore 048583
Spain	Allfunds Banks S.a., 57 Nuria, E-28034 Madrid UBP Gestion Institutional S.A., Avenida Diagonal 520 2°, 2a-B, E-08006 Barcelona
Sweden	Skandinaviska Enskilda Banken AB (PUBL) ("SEB"), 106 40 Stockholm
Switzerland	Union Bancaire Privée, UBP SA, 96-98 rue du Rhône, CH-1211 Genève 1
United Kingdom	Union Bancaire Privée, Seymour Mews House, 26-37 Seymour Mews, London, W1H 6BN
OTHER COUNTRIES	

#### **ADMINISTRATION** Management Company UBP Asset Management (Europe) S.A., 287-289,

route d'Arlon, L-1150 Luxembourg

# General distributor, Swiss representative and Swiss

Source of data: UBP

paying agent Union Bancaire Privée, UBP SA, 96-98 rue du Rhône, CH-1211 Geneva 1

Administrative agent, registrar and transfer agent CACEIS Bank Luxembourg Branch, 5, allée Scheffer, L-2520 Luxembourg

#### Custodian bank

BNP Paribas S.A. Luxembourg Branch 60 avenue J.F. Kennedy, L-1855 Luxembourg

#### Auditor

Deloitte Audit S.à.r.l, 20 Boulevard de Kockelscheuer, L-1821 Luxembourg

#### Legal form

GLOSSARY Benchmark

Derivatives

Duration

reference index or comparison index.

UBAM is a Luxembourg SICAV (UCITS, Part I of the Luxembourg law of 17/12/2010)

Index used as basis for measuring the performance of an investment fund. Also called

Derivatives Derivatives are financial instruments whose prices depend on the price movements in a reference variable, known as the underlying. Underlying assets may be shares, equity indices, government bonds, currencies, interest rates, commodities like wheat and gold, or also swaps. Derivative financial instruments may be unconditional forward transactions or they may be options. They are traded either on futures and options exchanges on standardised terms, or over-the-counter (OTC) on freely negotiated terms. Changes in the price of the underlying lead in certain situations to considerably higher price fluctuations in the derivative. Derivatives can be used to hedge against financial risks, to appendic that on price obspace (trading) or to take advantage of price differences between

to speculate on price changes (trading) or to take advantage of price differences between markets (arbitrage).

Duration is the average time to payout. This key figure is used to measure the influence of interest rate movements on the price of a bond or bond fund. Duration is defined in years (e. g. 3-year duration means that the value of a bond would increase by 3% if interest rates fall by 1% and vice versa).

# High-yield bond

Bonds with high interest rates and high risk exposure. The issuers of such securities are often companies with a low credit rating.

#### High-yield fund

fund for high-yield bonds (i.e. bonds with low credit ratings).

Investment grade A rating provides information about the creditworthiness of a debtor. The higher the high-quality (investment grade) and speculative bonds (high-yield or junk bonds). For investment-grade bonds, Standard & Poor's issues ratings from AAA to BBB, while Moody's ratings range from Aaa to Baa.

#### Credit default swap (CDS)

A credit default swap (CDS) is a kind of insurance against the risk of credit default. Upon conclusion of a credit default swap agreement, the protection seller pledges himself to pay compensation to the protection buyer if a specified credit event occurs (eg default or late payment). In return, the protection seller receives a premium. The amount of the CDS premium depends primarily on the creditworthiness of the reference debtor, the definition of the credit event and the maturity of the contract.

THIS IS A MARKETING DOCUMENT. It reflects the opinion of Union Bancaire Privée, UBP SA or any entity of the UBP Group (hereinafter "UBP") as of the date of issue. It is not intended for distribution, publication, or use in any jurisdiction where such distribution, publication, or use would be unlawful, nor is it directed at any person or entity at which it would be unlawful to direct such a document.

This document has been made on a best-effort basis, is furnished for information purposes only and does not constitute an offer or a recommendation to purchase or sell any security, unless otherwise provided for in the present disclaimer. The opinions herein do not take into account individual investors' circumstances, objectives, or needs. Each investor must make his own independent decisions regarding any securities or financial instruments mentioned herein. Before entering into any transaction, each investor is urged to consider the suitability of the transaction in relation to his particular circumstances and to independently review, with professional advisors as necessary, the specific risks incurred, in particular at financial, regulatory and tax levels. The information and analysis contained herein has been based on sources believed to be reliable. However, UBP does not guarantee its timeliness, accuracy, or completeness, nor does it accept any liability for any loss or damage resulting from its use. All information and opinions are subject to change without notice. **PAST PERFORMANCE IS NO GUARANTEE OF** 

#### Please see important information at the end of this document. / Source of the data: UBF

UBP PRODUCT INFORMATION | UBPFUNDS@UBP.CH | 96-98 RUE DU RHÔNE | CH-1211 GENEVA 1 | WWW.UBP.COM

# **U ACCESS - GLOBAL CREDIT 2024**

CURRENT OR FUTURE RETURNS. This document has not been produced by UBP's financial analysts and is not to be considered as financial research. The investments mentioned herein

may be subject to risk that are difficult to quarify and to integrate into the valuation of investments. The present document constitutes neither an offer nor a solicitation to subscribe for shares in the fund(s) or sub-fund(s) mentioned, in any jurisdiction where such an offer or solicitation would not be authorised, or to any person to whom it would be unlawful to make such an offer or solicitation. It does not replace the prospectus or any other legal documents that can be obtained free of charge from the registered office of the funds.

Any subscriptions not based on the fund's latest prospectus, KIID or annual or semi-annual reports shall not be acceptable. This document is confidential and intended only for the use of the person to whom it was delivered. This document may not be reproduced (in whole or in part) or delivered to any other person without the prior written approval of UBP. The Swiss representative and paying agent is Union Bancaire Privée, UBP SA, 96-98, rue du Rhône, P.O. Box 1320, 1211 Geneva 1, Switzerland (UBP). The prospectus, articles of association, KIID and annual and semi-annual reports may be obtained free of charge from UBP as well as from UBP Asset Management (Europe) SA, 287-289 route d'Arlon, 1150 Luxembourg, Grand

In Switzerland, UBP is authorised and regulated by the Swiss Financial Market Supervisory Authority (FINMA); in the United Kingdom, it is authorised by the Prudential Regulation Authority (PRA) and regulated by the Financial Conduct Authority (FCA).